FACEBOOK SAFETY & SECURITY



JOIN US ON WEBINAR

•

Live interaction on

Facebook Safety and security

4:00pm - 5:00pm 12 February 2021

Speaker

Ms. Vineeta Garg

National Teachers' Awardee, Shaheed Rajpal DAV Public School, Dayanand Vihar

Jio

For further information visit: https://ciet.nic.in/pages.php?id=webinar



DD Free Dish Channel #128 Dish TV Channel #950 Sundirect #793

3 1800111265 Kishore 1800112199 Manch



App

NCERT lio TV Official

You Tube

Tatasky Channel #756 Airtel Channel #440 Videocon channel #477

6

Presented by: Mrs Vineeta Garg **HOD Computer Science** National Teacher Awardee 2019



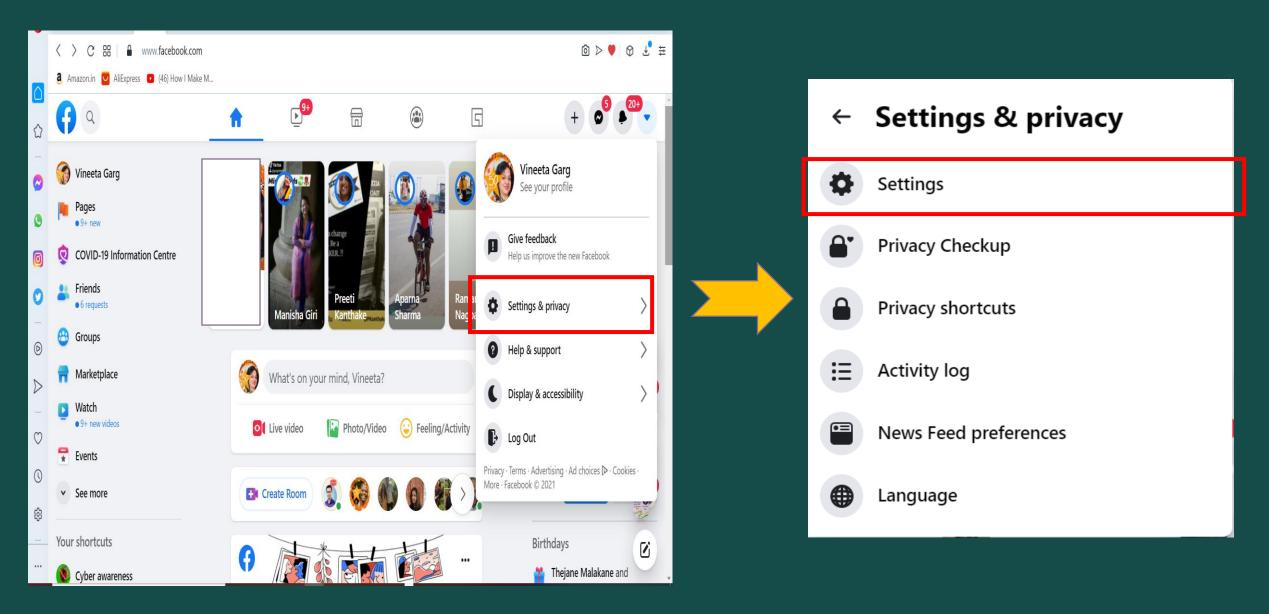
Watch in NCERT official

YouTube channel

Baranar Baranar Baranar Baranar Baranar Digital India

Stay Safe from

Settings & Privacy



Adjust Your General Settings

	∠ > C ⊞ a www.facebook.com	m /settings			
	🧕 Amazon.in 💟 AliExpress 💽 (46) How I Mał	ke M			
	() (☆ P ⁹⁹ ₩ ֎ 5	+ 20+ ^	Contact	Current email address
-	Settings	General Account Settings		Contact	
0	General	Name	Edit		Primary
0	Security and login Your Facebook information	Username	Edit		
0		Contact	Edit		 Allow friends to include my email address in "Download Your Information"
0	Privacy Face recognition	Ad account contact	Edit		. Add an ath an annail address an mabile mumber
-	Profile and tagging	Memorialisation settings	Edit		+ Add another email address or mobile number
\odot	S Public posts	Identity confirmation	View		Close
ŝ	Plocking				
	Cocation		C		
	Aa Language and region		• •		

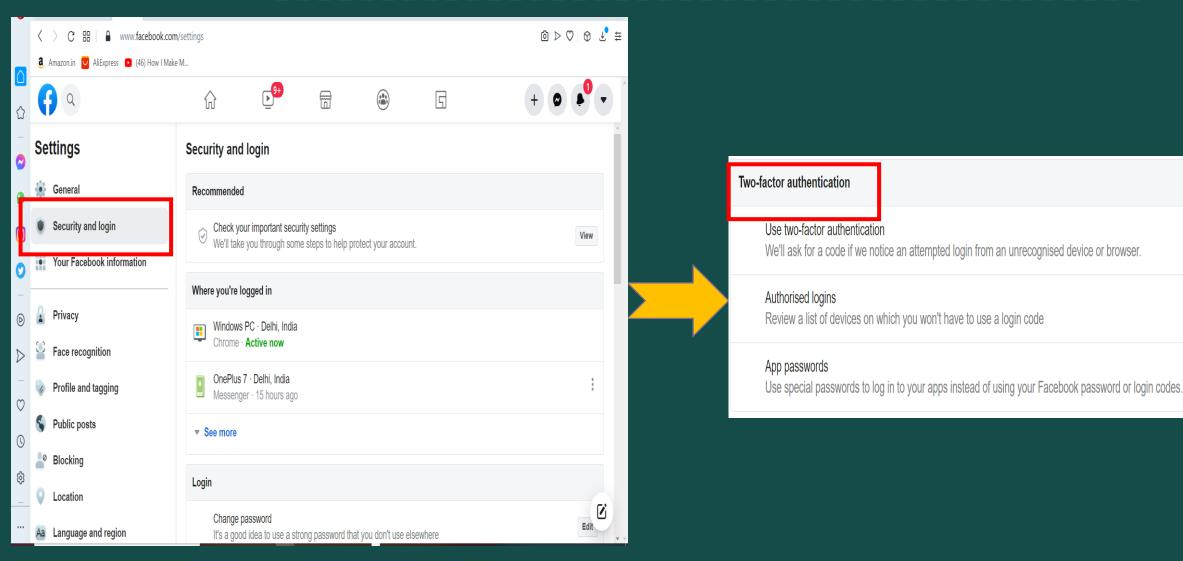
In **Settings> General**, Add more than one email addresses and verify your phone number. It will help to restore your account in case your account gets hacked.

Adjust Your Security & Login Settings

Edit

View

Add

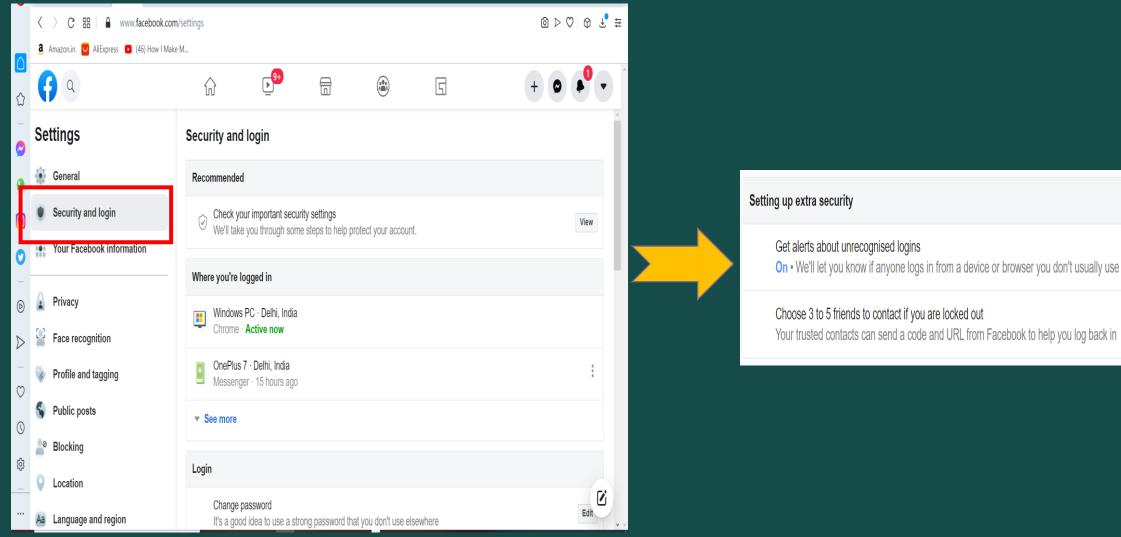


Help protect your account using Two-factor authentication. If an attempted login from a device or browser Facebook don't recognize is noticed, it'll ask for your password and a verification code.

Adjust Your Security & Login Settings

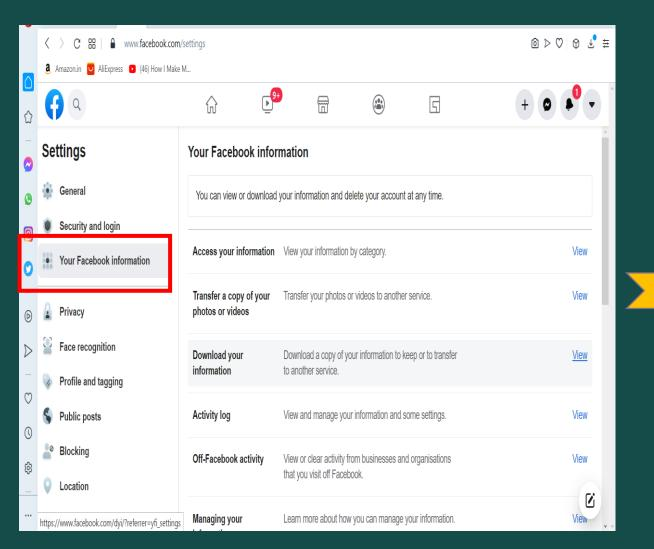
Edit

Edit



From **Security and Login** under settings, make sure you set up additional security measures including SMS and email alerts for unknown logins, two-factor authentication and pick 3-5 friends who can help you restore your account if it gets hacked.

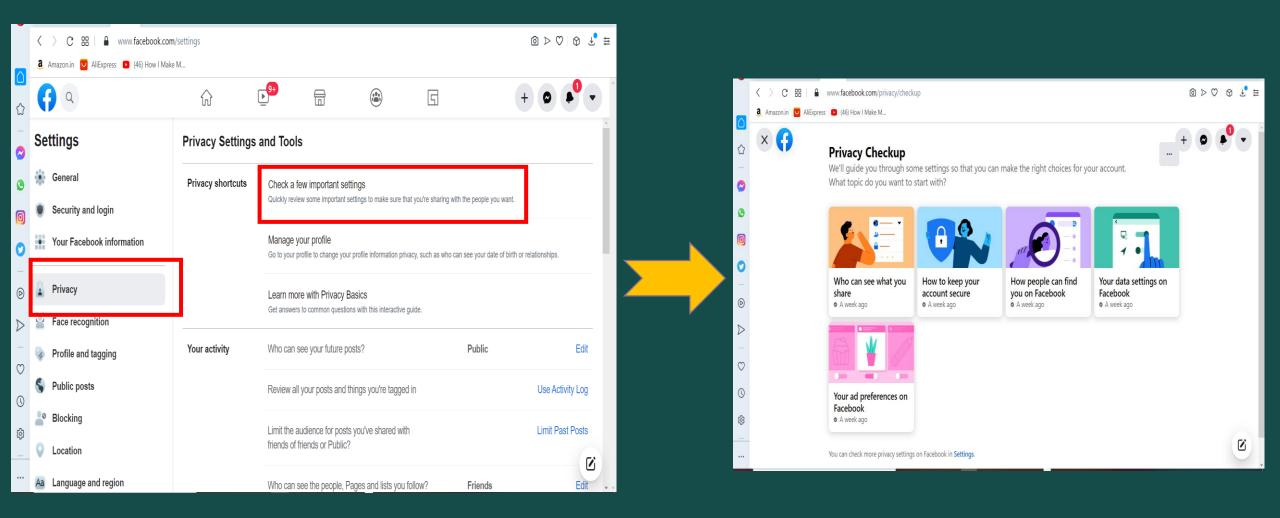
Adjust Your Facebook Information Settings




Deactivation and deletion Temporarily deactivate or permanently delete your account.

View

If you want to take a break from Facebook, you can deactivate your account and if you want you can permanently delete your Facebook account.




Privacy Checkup guides you through some of your privacy and security settings, so you can review your choices to help make sure that you're sharing with who you want.



Who can see what you share • A week ago




How to keep your account secure • A week ago




How people can find you on Facebook

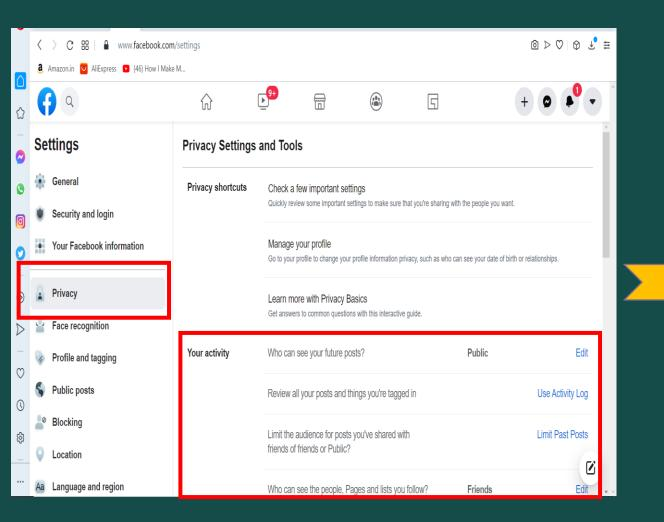
A week ago



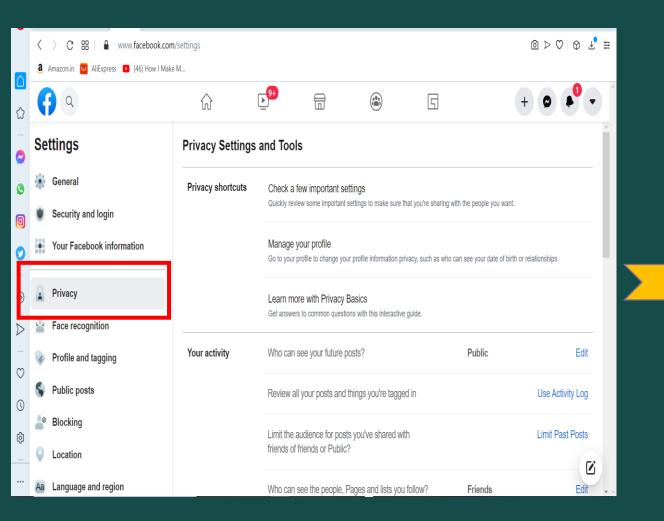
Your data settings on Facebook • A week ago



Your ad preferences on Facebook • A week ago



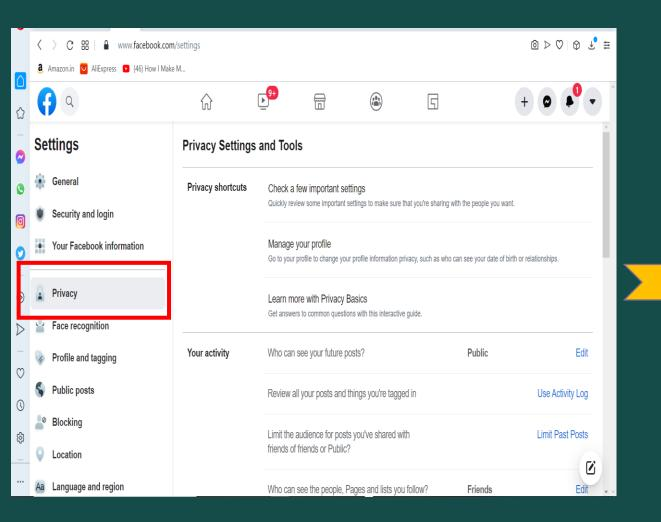
Your activity	Who can see your future posts?	future posts? Public					
	Review all your posts and things you're tagged in		Use Activity Log				
	Limit the audience for posts you've shared with friends of friends or Public?		Limit Past Posts				
	Who can see the people, Pages and lists you follow? Friends		Edit				



How people can find and contact you	Who can send you friend requests?	Everyone	Edit
	Who can see your friends list?	Friends	Edit
	Who can look you up using the email address you provided?	Everyone	Edit
	Who can look you up using the phone number you provided?	Only me	Edit
	Do you want search engines outside of Facebook to link to your Profile?	Yes	Edit

How you

requests



u get message s	Decide whether message requests go to your Chats list, your ' receive them at all.	r "Message requests" folder or whether to				
	Potential connections					
	People with your phone number	Chats	Edit			
	Friends of friends on Facebook	Message requests	Edit			
	Accounts you follow or have chatted to on Instagram	Chats	Edit			
	Your followers on Instagram	Message requests	Edit			
	Other people					
	Others on Facebook	Message requests	Edit			
	Others on Instagram	Message requests	Edit			

Adjust Your Face Recognition Settings

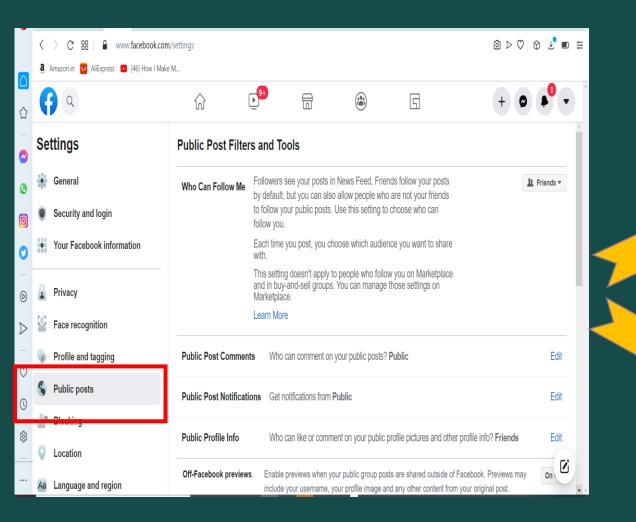
	< > C ⊞ A www.facebook.com	/settings					$\textcircled{0} > \heartsuit$	Ŷ ₹.	∎ ≢	
	a Amazon.in 🔽 AliExpress 🖸 (46) How I Make M									
	() (▶ 9+			G	+ 0			
-	Settings	Face recognitio	n settings						^	
0	General	This setting allows F we recognise you, vi			you're in a pho	to or video. For more	information about ho	w and when		
0	Security and login	Face recognition Do you want Facebook to be able to recognise you in photos Yes								
0	Your Facebook information			_						
©	Privacy									
\triangleright	Face recognition									
_ ©	Profile and tagging									
Ū	S Public posts									
) بې	Blocking									
	Location								ž	
	Aa Language and region								• •	

Adjust Your Profile & Tagging Settings

	 ⟨) C ⊞ â www.facebook.com/settings (a) Amazonin ♥ AliExpress ● (46) How I Make M 									
<u>^</u> -	() (ŵ (9° 📾 🐵 G	+ 2	* ⁰ •					
	Settings	Profile and taggin	g		^					
0	General	Viewing and sharing	Who can post on your profile?	Friends	Edit					
0	Security and login		Who can see what others post on your profile?	Friends	Edit					
0	Your Facebook information		Allow others to share your posts to their story?	On	Edit					
Ø	Privacy		Hide comments containing certain words from your profile	Off	Edit					
⊳	Profile and tagging	Tagging	Who can see posts that you're tagged in on your profile?	Friends	Edit					
y D	Public posts Blocking		When you're tagged in a post, who do you want to add to the audience of the post if they can't already see it?	Friends	Edit					
<u>ۇ</u>	Location	Reviewing	Review posts that you're tagged in before the post appears on your profile?	Off	Edit					
	Aa Language and region		Review what other people see on your profile		View As					

Viewing and sharing	Who can post on your profile?	Friends	Edit		
	Who can see what others post on your profile?	Friends	Edit		
	Allow others to share your posts to their story?				
	Hide comments containing certain words from your profile	Off	Edit		
Tagging	Who can see posts that you're tagged in on your profile?	Friends	Edit		
	When you're tagged in a post, who do you want to add to the audience of the post if they can't already see it?	Friends	Edit		
Reviewing	Review posts that you're tagged in before the post appears on your profile?	Off	Edit		
	Review what other people see on your profile		View As		
	Review tags that people add to your posts before the tags appear on Facebook?	Off	Edit		

Adjust Your Public Posts Settings



Who Can Follow Me

Followers see your posts in News Feed. Friends follow your posts by default, but you can also allow people who are not your friends to follow your public posts. Use this setting to choose who can follow you.

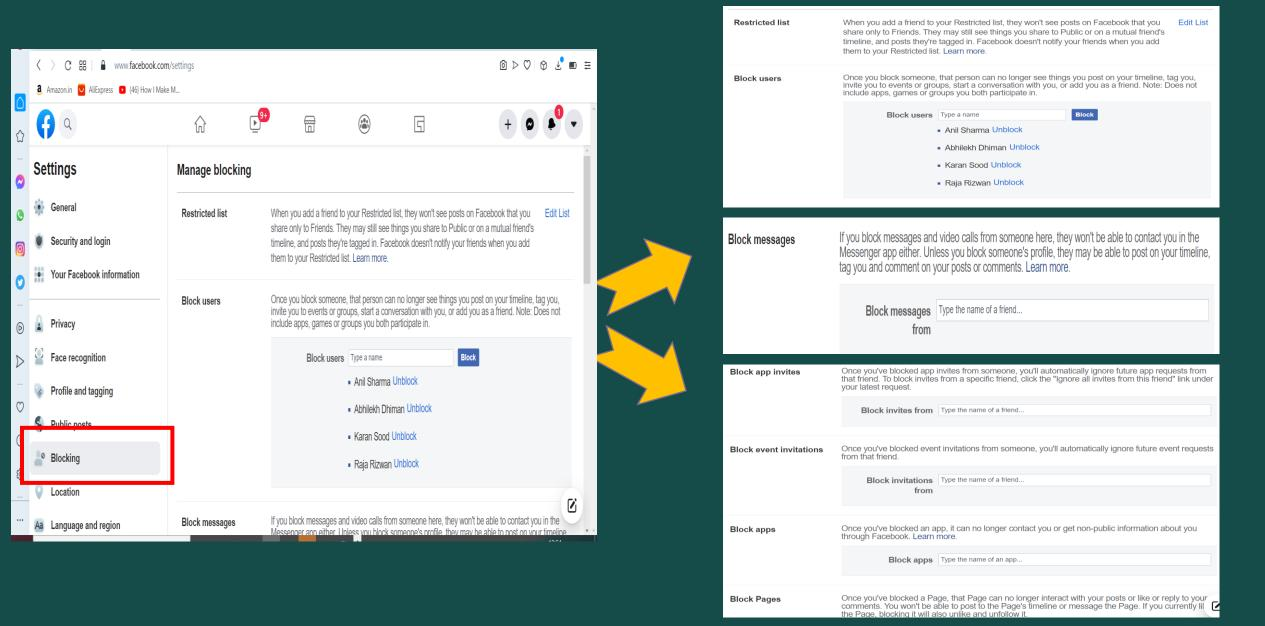
Each time you post, you choose which audience you want to share with.

This setting doesn't apply to people who follow you on Marketplace and in buy-and-sell groups. You can manage those settings on Marketplace.


Learn More

Public Post Comments	Who can comment on your public posts? Public	Edit
Public Post Notifications	Get notifications from Public	Edit
Public Profile Info	Who can like or comment on your public profile pictures and other profile info? Friends	Edit
Off-Facebook previews	Enable previews when your public group posts are shared outside of Facebook. Previews may include your username, your profile image and any other content from your original post.	On \$
Comment Ranking	Comment ranking is Off	Edit
Username	You have not set a username.	Edit

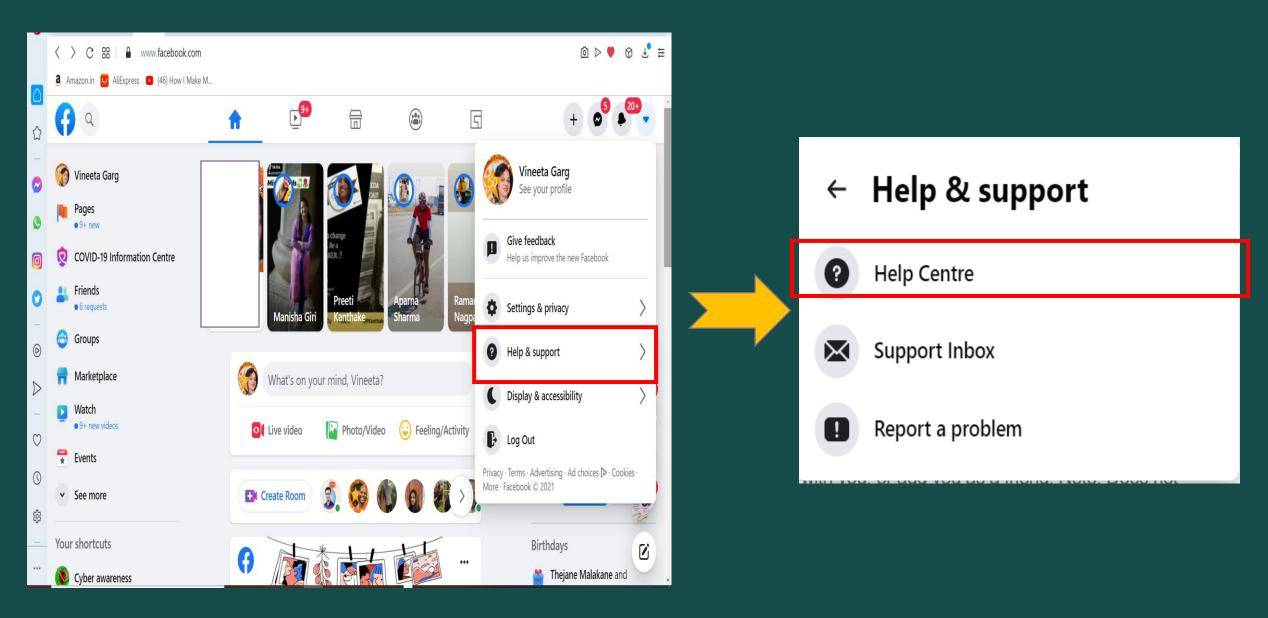
Manage Your Blocking Settings



Manage Your Blocking Settings



Knowing Facebook Scams and Spams



Knowing Facebook Scams and Spams

C ⊞ A www.facebook.com/help/1584206335211143/avoid-spam-and-scams/							◊ 🕹 💷 🗄		
👌 Amazon.in 💟 AliExpress 💶 (46) How I Make M									
Help Centre	Using Facebook	Managing your	account	Privacy and safety	Policies and reporting	Q 🛢	English (UK		
Privacy and safety		Avo	id Spam	and Scams					
A Your Privacy			•						
🛞 Staying Safe		How	do I deal wit	h spam on Facebook?			_		
Keeping Your Account Secure		How do I avoid scams on Facebook?							
Security Features and Tips		My friend's account is sending out spam.							
Login Alerts and Two-Factor Authentication			What is Facebook doing to protect me from spam?						
Avoid Spam and Scams		What	What steps can I take to protect myself from phishing on Facebook?						
Of Unfriending or Blocking Som	eone	What	can I do abo	out malicious software	on Facebook?				
		l got a	a suspicious	email or message that	looks like it came from F	acebook.			
		Will F	acebook eve	er ask me for my passw	vord?				
		How	do I approve	e a comment on my Fac	cebook post if it's marked	d as spam?	ţ		

 \sim

C

Ω

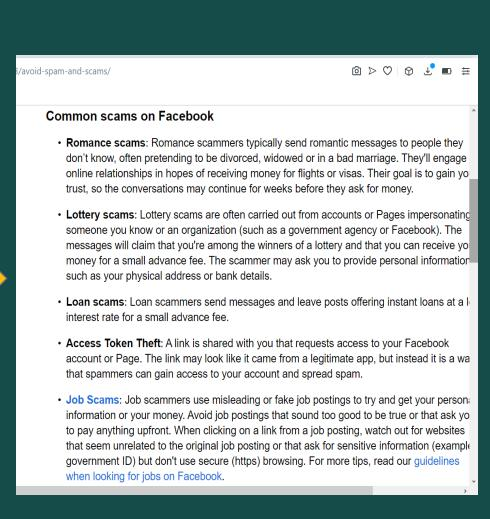
Ø

D

 \bigcirc

0

愆



Knowing Facebook Scams and Spams

< C ⊞ ▲ www.facebo	ook.com/help/158420633	5211143/avoid-spam-and-scams/			$b > \heartsuit$	� ᢣ ▣ ≡
â, Amazon.in 💟 AliExpress 卪 (46) Hor	w I Make M					
Help Centre	Using Facebook	Managing your account	Privacy and safety	Policies and reporting	Q 🛢	English (UK
Privacy and safety						
A Your Privacy		Avoid Span	n and Scams			
🔀 Staying Safe		How do I deal w	vith spam on Facebook?	1		
O Keeping Your Account Secure		How do I avoid	scams on Facebook?			
Security Features and Tips		My friend's acco	ount is sending out spam.			
Login Alerts and Two-Factor Au	uthentication	What is Faceboo	ok doing to protect me fro	om spam?		
Avoid Spam and Scams		What steps can	I take to protect myself fr	om phishing on Faceboo	ok?	
Unfriending or Blocking Someor	ne	What can I do a	bout malicious software o	n Facebook?		
		l got a suspiciou	is email or message that l	ooks like it came from F	acebook.	
		Will Facebook e	ver ask me for my passwo	rd?		
		How do I approv	ve a comment on my Face	book post if it's marked	as spam?	

206335211143/avoid-spam-and-scams/	0 >	. 🔿	٥	₹		Ħ		
Spam involves contacting people with unwanted content or requests. This includes sending bulk messages, excessively posting links or images to people's timelines and sending friend requests to people you don't know personally. Spam is sometimes spread through clicking on bad links or installing malicious software. On other occasions, scammers gain access to people's Facebook accounts, which are then used to send out spam.								
Secure your account								
 If you can log into your account, we recommend changing your password your account, you can secure it. 	l. lf you	ı can'	't get	t into				
 If someone is repeatedly posting something you think is spam, consider or reporting that person. 	unfrien	ding,	bloc	king				
Review account activity and remove any spam								
Check your login history for suspicious logins.								
Run a review of your recent posts and likes.								
Check your Activity Log and delete any unwanted actions.								
Check your installed apps and games and delete anything you don't trust								
 Delete any photos, posts, Pages, groups or events that you didn't create. 								

Dealing with Hacked & Fake Accounts

	〈 〉 C ः □ │ ▲ www.fac â Amazon.in ♥ AliExpress ■ (46)	@ ▷ ♡ 6	} ₹ ■ ‡						
 ▲ 	Help Centre	Using Facebook	Managing your account	Privacy and safety	Policies and reporting	Q E	English (U		
-	Policies and reportin	Hacked an	d Fake Accounts						
0	前 Reporting a Problem with Fac		someone gains else, we want to	Your account should represent you, and only you should have acc someone gains access to your account, or creates an account to p else, we want to help. We also encourage you to let us know abou or fictional people, pets, celebrities or organizations.					
 <th>Hacked and Fake Accounts</th><th>n's Account</th><th>Hacked Acco</th><th></th><th>janizauons.</th><th></th><th></th>	Hacked and Fake Accounts	n's Account	Hacked Acco		janizauons.				
⊳	Uploading Your ID			book account was hacke d's Facebook account wa	d or someone is using it v as hacked.	vithout my per	mission.		
0	C Intellectual Property		Impersonatio	on Accounts					
ې چې 			·	t an account for imperso t a Facebook account or	nation? Page that's pretending to	be me or som	eone else?		

If you think your account has been hacked or taken over, you should visit this page to secure you account. We'll ask you to change your password and review recent login activity. Your account may have been hacked if you notice:

- Your email or password have changed.
- Your name or birthday have changed.
- Friend requests have been sent to people you don't know.
- · Messages have been sent that you didn't write.
- Posts have been made that you didn't create.

You can also review these tools and tips to help keep your account safe. You may also want to learn how to protect yourself against malicious software that can potentially compromise your account.

Note: If the email associated with your Facebook account has changed, you can reverse this. When an email is changed, we send a message to the previous email account with a special lin You can click this link to reverse the email change and secure your account.

Dealing with Hacked & Fake Accounts

		@ > ♡ (\$ ₹ ■ ≢											
-	a Amazon.in 💟 AliExpress 🖸 (46) How I Make M												
	Help Centre Using Facebo	ook Managi	ng your account	Privacy and safety	Policies and reporting	Q 🛢	English (UK						
-	Policies and reporting		Hacked and Fake Accounts										
	! Reporting Abuse		паскей апс										
0	1 Reporting a Problem with Facebook		Your account should represent you, and only you should have access to your account. If someone gains access to your account, or creates an account to pretend to be you or someone										
	A Reporting a Privacy Violation		else, we want to help. We also encourage you to let us know about or fictional people, pets, celebrities or organizations.										
-	B Hacked and Fake Accounts		Hacked Acco	unts									
Ø	Managing a Deceased Person's Account		I think my Facebook account was hacked or someone is using it without my permission.										
\triangleright	Uploading Your ID												
-	© Intellectual Property		I think my friend	's Facebook account was	hacked.		-						
Ŭ	(E About Our Policies	L	Impersonatio	n Accounts									
ر چې			How do I report an account for impersonation?										
_			How do I report a Facebook account or Page that's pretending to be me or someone else?										
	c				е		, , , , , , , , , , , , , , , , , , ,						

How do I know if a public figure on Facebook is authentic?

On Facebook, public figures can include celebrities, athletes, bands, politicians, journalists and creators. Pages and profiles that impersonate public figures or other people go against our Community Standards and aren't allowed on Facebook.

When interacting with public figures, you should look for a blue badge \bigcirc on their Page or profile. The blue badge means Facebook verified that this is an authentic Page or profile.

How to find the blue badge

To make sure a public figure is verified:

^{1.} At the top, search for the Page or profile and click ^Q.

2. Click the public figure's Page or profile.

3. Look for the *S* next to their name.

Note: While many public figures work with Facebook to verify their Page or profile, keep in mind that not all public figures have blue badges.

How to spot impersonating accounts

Be careful if a public figure does something like:

Ask you for payment in the form of gift cards, money transfer or through Messenger.

Dealing with Hacked & Fake Accounts

							@ > ♡ ŷ J = ≒				
	🧿 Amazon.in 💟 AliExpress 🖸 (46) How I Make M										
	Help Centre Using Facebook Ma		ng your account	Privacy and safety	Policies and reporting	Q 🗐	English (UK				
-	Policies and reporting		Hadrad and	l Enko Announto							
	! Reporting Abuse		Hacked and Fake Accounts								
0	Reporting a Problem with Facebook		Your account should represent you, and only you should have access to someone gains access to your account, or creates an account to preter								
	A Reporting a Privacy Violation			t accounts that represent fak							
-	Hacked and Fake Accounts		Hacked Accounts								
0	Managing a Deceased Person's Account										
\triangleright	Uploading Your ID		I think my Facebook account was hacked or someone is using it without my permission.								
- 0	© Intellectual Property		I think my friend's Facebook account was hacked.								
Ũ	E About Our Policies		Impersonation Accounts								
ŝ			How do I report an account for impersonation?								
_			How do I report a Facebook account or Page that's pretending to be me or someone else?								
	c						· · · · · · · · · · · · · · · · · · ·				

How do I report a fake Facebook account?

A fake account is an account where someone is pretending to be something or someone that doesn't exist. Fake accounts can include accounts for fake or made up people, pets, celebrities or organizations. To report a fake account:

- 1. Go to the profile of the fake account.
 - If you can't find it, try searching for the name used on the profile or asking your friends if they can send you a link to it.

^{2.} Click — under the cover photo and select **Find Support or Report Profile**.

3. Follow the on-screen instructions for fake accounts to file a report.

If an account is pretending to be you or someone you know, you can learn how to report it for impersonation.



Thank you!!!

